Gas Pressure Switch for DMV safety shutoff valves

GAO-A2... GMH-A2... GML-A2...









UL Listed

- UL 353
- File # MH 16628

CSA Certified

- CSA C22.2 No. LR 53222
- File # 201527

FM Approved

- Class 3510, 3530
- File # J.I. 1Y9A9.AF


Commonwealth of Massachusetts Approved Product

- Approval code G3-0106-191
- Gas pressure switch

Codes and Standards

This product is intended for installations covered by but not limited to NFPA 85, NFPA 86, UL 795, CSD-1, ANSI Z83.4, ANSI Z83.18, ANSI Z21.13, and CSA B149.3.

DUNGS is an ISO 9001 manufacturing facility.



Description

The GAO-, GMH-, and GML-A2... pressure switches are compact, ventless gas pressure switches for modular valve train components.

A2 pressure switches are suitable for making and/or breaking a circuit when the medium pressure changes relative to the set point. The set point can be set in the field by an adjustable dial with an integrated scale. The switches incorporate a vent limiter as per UL 353 and limits the escape of gas less than 1.0 CFH of natural gas at 7 PSI if internal switch diaphragm ruptures.

Application

The GAO-, GMH-, and GML-A2... pressure switches are recommended for industrial and commercial heating applications with DMV dual modular valves, SV safety valves, MBC multifunctional controls, and FRI modular pressure regulators. Various mounting options allow direct mounting on the housing.

The GAO-, GMH-, and GML-A2... pressure switch is suitable for natural gas, propane, butane, air and other inert gases. Suitable for up to 0.1% by volume, dry $H_{\rho}S$.

GAO-A2... SPDT pressure switch requires no auxiliary power to actuate. The GAO-A2... is suitable for making and/or breaking a circuit when the set point is exceeded or undershot. A tripped switch is indicated by a neon light after set point is exceeded or undershot. Automatic reset when pressure returns below or above set point.

GMH-A2... SPDT pressure switch requires no auxiliary power to actuate. The GMH-A2... is suitable for making and/or breaking a circuit when the set point is exceeded. A tripped switch is indicated by a neon light after set point is exceeded. Manual reset is required to reset the switch.

GML-A2... SPDT pressure switch requires no auxiliary power to actuate. The GML-A2... is suitable for making and/or breaking a circuit when the set point is undershot. A tripped switch is indicated by a neon light after set point is undershot. Manual reset is required to reset the switch.

Specifications

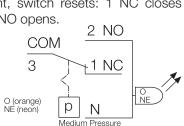
Max. operating pressure	GAO-A2-4-2,3,5,6 GMH- and GML-A2-4-4,6 GAO-, GMH- and GML-A2-4-8	7 PSI (500mbar) 7 PSI (500mbar) 14 PSI (1000 mbar)
Pressure connection	O ring flange connection on underside of pressure switch	
Temperature range:		
For series ending in -2,-3,-5, and -6	Ambient temperature Medium temperature	-40 °F to +140 °F (-40 °C to +60 °C) -40 °F to +140 °F (-40 °C to +60 °C)
For series ending in -8	Ambient temperature Medium temperature	-22 °F to +140 °F (-30 °C to +60 °C) -22 °F to +140 °F (-30 °C to +60 °C)
Materials	Housing Switch Diaphragm Switching contact	Aluminium Polycarbonate NBR-based rubber Silver or Gold
Electrical ratings	AC eff. DC	min. 24 V max. 240 V min. 24 V max. 48 V
Nominal current	Silver (Ag) contact ratings AC 10A resistive @ 120 VAC AC 8A inductive @ 120 VAC	Gold (Au) contact ratings
	DC min. 20mA @ 24 VDC	DC max. 5mA @ 5 VDC
	DC max. 2A @ 24 VDC	DC max. 20mA @ 24 VDC
Electrical connection	Screw terminals via 1/2" NPT conduit connection	
Enclosure rating	NEMA Type 4	
Setting tolerance	$\pm 15\%$ switching point deviation referred to set point. Adjusted as pressure rises of as pressure falls, vertical diaphragm position.	

Vent Limiter

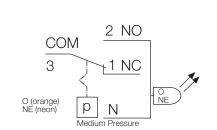
Incorporates a vent limiter as per UL 353 and limits the escape of gas less than 1.0 CFH of natural gas at 7 PSI if internal switch diaphragm ruptures.

GAO (Shown as a high gas limit)
As pressure rises above set point,
1 NC opens, 2 NO closes, Neon light
ON (fault). As pressure falls below setpoint, switch resets: 1 NC closes and 2 NO opens.

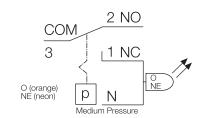
2 NO



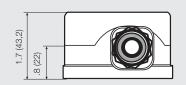
GMH (Operating state shown) As pressure rises, 2 NO closes, 1 NC opens, and Neon light ON (fault), switch trips and locks out.

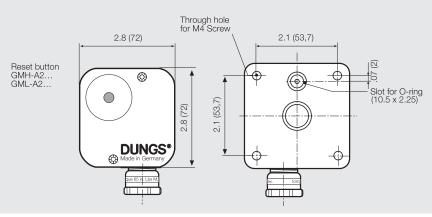


GML (Operating state shown)
As pressure falls, 2 NO opens, 1
NC closes, Neon light ON (fault), switch trips and locks out.



Dimensions inch (mm) GAO-, GMH-, GML-A2...

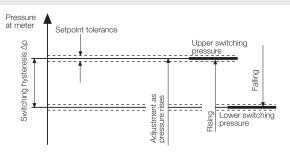




Adapters / replacement parts / Accessories	Order No.	For equipment	Notes	
A2 Mounting kit (included with switch)	226-188	GAO, GMH, GML	M4 Screws, 10.5 x 2.25 O-ring	
DMV & MBC Port 3 adapter (side mount for high pressure switch)	214-975	DMV-D(LE) 701 - 703 MBC series 1000-4000	NPT 1/2" - NPT 2"	
Replacement conduit adapter	240-671	GAO, GMH, GML	Pg 11 to 1/2" NPT adapter	
Replacement conduit adapter	220-566	GAO, GMH, GML	M20 to 1/2" NPT adapter	
Replacement cover	228-732	GAO		
Replacement cover	233-113	GMH, GML		
Screw for replacement cover	237-675			
Replacement light	244-156	GAO, GMH, GML	120 VAC, yellow bulb	
Replacement light	248-240	GAO, GMH, GML	120 VAC, green bulb	
Replacement light	244-157	GAO, GMH, GML		
Male plug for A2 (use with 210-318 female connector)	219-659	Gold contact versions GAO	24 VDC/VAC, yellow bulb	
Male plug for A2 (use with 210-318 female connector)	227-644	GMH, GML		
DIN Connector (female plug) for A2 (For use with 219-659 or 227-644)	210-318	GAO, GMH, GML		

Definition of switching hysteresis Δp

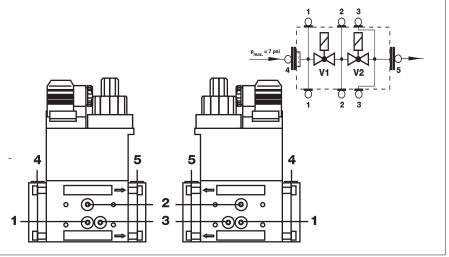
The pressure difference between the upper and lower switching pressures



A2 mounting options FRI gas pressure regulator Pressure Mounting tap possible? 1 yes 2 yes 3 yes

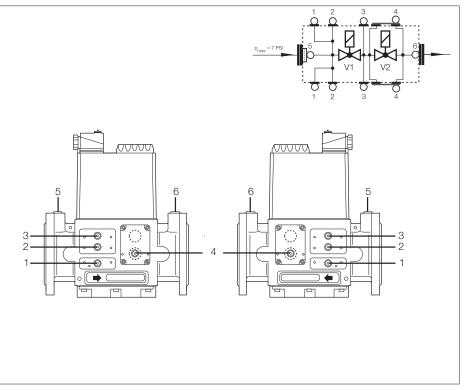
A2 mounting options DMV 701-703 Dual modular valve Pressure Mounting

_	Pressure ap	Mounting possible?	
	1	yes	
	2	yes	
	3	yes, with # 214-975	
	4	yes, horizontal yes, vertical with #225-047	7
	5	yes, horizontal yes, vertical with #225-047	7



A2 mounting options DMV 525,5040-5125/11Dual modular valve

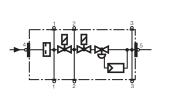
Pressure tap	Mounting possible?
1	yes
2	yes
3	yes
4	yes
5	no
6	no

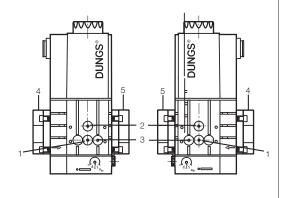


A2 mounting options MBC series multifunctional control

Pressure tap	Mounting possible?
1	yes
2	yes
3	yes, with # 214-975
4	yes, horizontal yes, vertical with #225-047
5	yes, horizontal yes, vertical with #225-047

MBC ports



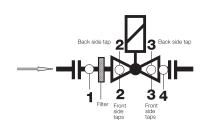


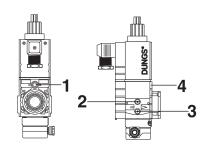
A2 mounting options SV 1005 and SV 1007 series safety valve

Pressure tap	Mounting possible?
1	no
2	yes
3	no
4	no

SV 1005 and SV 1007 Series ports

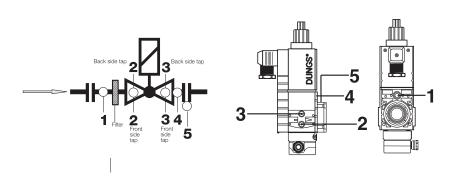
(pressure switch only mounts to upstream port #2)





A2 mounting options SV 1010, SV 1012, SV 1015, and SV 1020 series safety valve

Pressure ap	Mounting possible?
1	yes
2	yes
3	yes
4	no
5	yes



Gas Pressure Switch for DMV safety shutoff valves

GAO-A2... GMH-A2... GML-A2...



Туре	Version	Order No.	Setting range in. W.C.	Switching hysteresis in. W.C.	Factory Calibration
GAO-A2	GAO-A2-4-2	217-085A	0.16 - 1.20	≤ 0.12	
pressure switch	GAO-A2-4-3	217-086A	0.40 - 4.00	≤ 0.20	
	GAO-A2-4-5	217-087A	2.00 - 20.00	≤ 0.40	1 4
	GAO-A2-4-6	217-088A	12.0 - 60.0	≤ 1.2	1 🗆
	GAO-A2-4-8	217-089A	40.00- 200.0	≤ 4.0	
GMH-A2	GMH-A2-4-4	217-323A	1.00 - 20.00		. =
pressure switch	GMH-A2-4-6	217-324A	12.0 - 60.0		† d
	GMH-A2-4-8	217-325A	40.0- 200.0		170
GML-A2					
pressure switch	GML-A2-4-4	217-337A	1.00 - 20.00		
	GML-A2-4-6	217-338A	12.0 - 60.0		IП
	GML-A2-4-8	217-339A	40.0 - 200.0		♦ 4∐
All switches have 120 VAC neon lights factory installed					

We reserve the right to make any changes in the interest of technical progress.

Karl Dungs Inc. 524 Apollo Drive, Suite 10 Lino Lakes, MN 55014, U.S.A. Phone 651 792-8912 Fax 651 792-8919 e-mail info@karldungsusa.com Internet http://www.dungs.com/usa/ Karl Dungs GmbH & Co. KG P.O. Box 12 29 D-73602 Schorndorf, Germany Phone +49 (0)7181-804-0 Fax +49 (0)7181-804-166 e-mail info@dungs.com Internet http://www.dungs.com